

Daily Derivatives & Market Report

dy/dx

CONTENTS

Pg No.	Particulars
3	Market Summary
4	Nifty Futures – Derivatives Snap
5	Activity in Nifty Options
6	What do Nifty Technicals suggest
	Disclaimer



Market Summary

Domestic Indices	Close	Points	% Chg
SENSEX	29647.4	115.9	0.39
NIFTY	9173.75	29.95	0.33
MIDCAP	13985.5	54.92	0.39
SMLCAP	14331.2	134.5	0.95
BSEFMC	9304.1	32.75	0.35
AUTO	21963.9	42.21	0.19
POWER	2261.8	8.37	0.37
REALTY	1608.5	34.1	2.17
BSE IT	10397.5	-23.5	-0.23
BANKEX	24601.0	199.0	0.82
OILGAS	13317.6	27.54	0.21
METAL	11672.8	-30.80	-0.26

Currency Futures	Close	Pre. Pts	% Chg
26-Apr-16 EUR-INR	70.05	70.40	-0.50
26-apr-16 USD-INR	65.12	65.13	-0.02
26-Apr-16 GBP-INR	81.12	81.18	-0.07
26-Apr-16 JPY-INR	58.64	58.79	-0.26

Advance/ Decline	Adv	Dec	Un Ch.
NSE	1070	553	99
BSE	1729	999	227

FII/DII Capital Mkt*	Buy	Sell	Net
FII	12106	12038	68
DII	6745	5043	1702

*NOTE: - FII AND DII data figure is provisional

Market Commentary

The final day of March series F&O expiry turned out to be a good session for the Indian equity indices as they managed to settle with gains of over quarter a percent. Sentiments were buoyant after Lok Sabha passed 4 GST-related laws, marking another step towards the rollout of the single national tax on July 1. The unified tax regime is expected to boost economic growth by about 0.5 percentage points in its first year of implementation. While the model law is available, few fundamental aspects, such as the states where tax has to be paid by service providers having multiple offices, treatment of current excise incentives, offset of tax already paid on transition stock, etc, are still unclear. The four bills, passed by the lower house, would now be presented before the upper house of parliament. Further, inventors got some confidence with Union Minister Arjun Ram Meghwal's statement that the Insolvency and Bankruptcy Code is a key economic reform that will facilitate the ease of doing business. The code provides for a market determined, time-bound mechanism for orderly resolution of insolvency, wherever possible, and ease of exit, wherever required.

On the global front, Asian stock markets ended mostly lower on Thursday, led by a slide in Chinese shares on investor concerns about liquidity. China's central bank refrained from open market operations for a fifth straight day, effectively siphoning money from the banking system. Further, Japanese shares ended sharply lower, dragged down by financials after US Treasury yields fell on reports that ECB officials are wary of altering their dovish message before June.

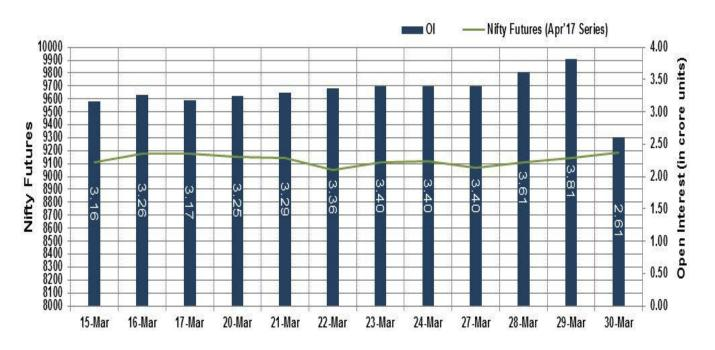
Market Turnover & FII Derivative Data

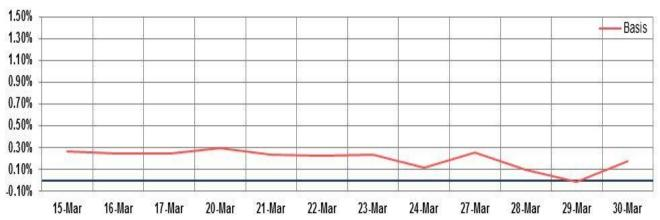
Market TO	Current	Previous	Net%
BSE CASH	4607	14855	(69)
NSE CASH	42229	31914	32
NSE FO	594358	594358	0

FII Derivatives	Buy	Sell	Net
Ind. Futures	7548	6304	1244
Ind. Options	48118	44196	3921
Stk. Futures	26638	28180	(1542)
Stk. Options	2730	2468	262



Nifty Futures







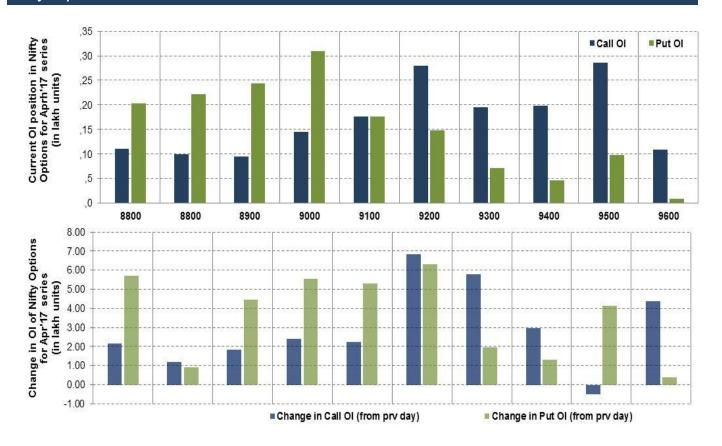
Bank Nifty Futures







Nifty Options



Note – Change in OI of Nifty Options refers to change from previous trading day Source-NSE, SIHL Derivatives Research (Institutional Equities)

- → Among Nifty calls 9,500 SP from the Apr month expiry was the most active call with a reduction of 0.05 million in open interest.
- → Among Nifty puts, 9,000 SP from the Apr month expiry was the most active put with an addition of 0.55 million open interests.
- → The maximum OI outstanding for Calls was at 9,500 SP (2.87mn) and that for Puts was at 9,000 SP (3.10mn).



Nifty Technicals & Indices Levels



Nifty Cash prices have settled at 9173.75 up by 0.33% from its previous close. On the upper side prices are likely to trade higher till 9200 and 9250 levels, while lower side it has support of 9100 and 9050 levels. Intraday traders should be cautious and take position accordingly.

Source-Spider, SIHL Research (Institutional Equities)

Pivot	CMP	R2	R1	Pivot	S1	S2
Nifty	9174	9211.2	9192.5	9164	9145.7	9117.6
Sensex	29647	29780.8	29714.1	29618	29551.2	29455.0
Nifty Futures	9172	9201.3	9186.6	9163	9148.7	9125.4
Bank Nifty	21621	21913.6	21767.2	21550	21403.1	21185.4
CNX IT	10731	10805.4	10768.1	10730	10693.2	10655.6



Fresh Longs ↑Open Interest ↑Price						
Script	Prev. OI	Cur. OI	% Chg. OI	LTP	Price % Chg	
-	-	-	-	-	-	
-	-	-	-	-	-	
-	-	-	-	-	-	
-	-	-	-	-	-	
Short-Covering → Open Interest	Price					
Script	Prev. OI	Cur. OI	% Chg. OI	LTP	Price % Chg	
CASTROLIND	3,158,400	919,800	-70.88	429.00	1.60	
JPASSOCIAT	61,608,000	17,612,000	-71.41	13.95	0.36	
IRB	7265000	1977500	-72.78	235.95	1.03	
SOUTHBANK	30721710	8351532	-72.82	20.25	1.00	
Fresh Shorts ↑ Open Interest ↓ P						
Script	Prev. OI	Cur. OI	% Chg. OI	LTP	Price % Chg	
ANDHRABANK	11,440,000	14,330,000	25.26	57.60	-0.43	
-	-	-	-	-	-	
-	-	-	-	-	-	
-	-	-	-	-	-	
Long Unwinding ◆ Open Interest						
Script	Prev. OI	Cur. OI	% Chg. OI	LTP	Price % Chg	
MCDOWELL-N	1,495,500	440,250	-70.56	2192.30	-1.15	
TATACOMM	2,367,400	684,600	-71.08	713.75	-1.33	
DIVISLAB	3,873,600	1,114,200	-71.24	622.95	-0.91	
CANBK	5,964,456	1,649,940	-72.34	303.05	-0.02	



Disclaimer:

The Information provided by SMS or in newsletter or in any document has been prepared by Shah Investor's Home Ltd (SIHL). The Information provided by SMS or in newsletter does not constitute an offer or solicitation for the purchase or sale of any financial instrument or as an official confirmation of any transaction. The information contained herein is from publicly available data or other sources believed to be reliable, but we do not represent that it is accurate or complete and it should not be relied on as such. SIHL or any of its affiliates/ group companies shall not be in any way responsible for any loss or damage that may arise to any person from any inadvertent error in the information contained in this report or SMS. This Information provided by SMS, reports or in newsletter is provided for assistance only and is not intended to be and must not alone be taken as the basis for an investment decision. The user assumes the entire risk of any use made of this information. Each recipient of this Information provided by SMS, report or in newsletter should make such investigation as it deems necessary to arrive at an independent evaluation of an investment in the securities of companies referred to in this information provided by SMS, report or in newsletter (including the merits and risks involved), and should consult his own advisors to determine the merits and risks of such investment. The investment discussed or views expressed may not be suitable for all investors. This information is strictly confidential and is being furnished to you solely for your information.

The information should not be reproduced or redistributed or passed on directly or indirectly in any form to any other person or published, copied, in whole or in part, for any purpose. The information provided by report or SMS is not directed or intended for distribution to, or use by, any person or entity who is a citizen or resident of or located in any locality, state, country or other jurisdiction, where such distribution, publication, availability or use would be contrary to law, regulation or which would subject SIHL and affiliates/ group companies to any registration or licensing requirements within such jurisdiction. The distribution of this Information provided by SMS or in newsletter in certain jurisdictions may be restricted by law, and persons in whose possession this Information provided by SMS or in newsletter comes, should inform themselves about and observe, any such restrictions. The information given or Information provided by SMS, report or in newsletter is as of the date of the issue date of report or the date on which SMS provided and there can be no assurance that future results or events will be consistent with this information. This information is subject to change without any prior notice. SIHL reserves the right to make modifications and alterations to this statement as may be required from time to time. However, SIHL is under no obligation to update or keep the information current.

Nevertheless, SIHL is committed to providing independent and transparent recommendation to its client and would be happy to provide any information in response to specific client queries. Neither SIHL nor any of its affiliates, group companies, directors, employees, agents or representatives shall be liable for any damages whether direct, indirect, special or consequential including lost revenue or lost profits that may arise from or in connection with the use of the information. Past performance is not necessarily a guide to future performance. The disclosures of interest statements incorporated in the Information provided by SMS, report or in newsletter are provided solely to enhance the transparency and should not be treated as endorsement of the views expressed in the report. The analyst for this report certifies that all of the views expressed in this report accurately reflect his or her personal views about the subject company or companies and its or their securities, and no part of his or her compensation was, is or will be, directly or indirectly related to specific recommendations or views expressed in this report.

About Us:

Shah Investor's Home Ltd (SIHL) is an ISO 9001:2008 Certified financial Services Company established in 1994 at Ahmadabad, Gujarat. Customer satisfaction is guaranteed through our diversified product portfolio, professional management and customer first attitude. SIHL was the first broking house in Gujarat with membership in National Securities Depository Ltd (NSDL) and was the first broking name providing services in NSE F&O in Ahmedabad. Today, SIHL ranks among the top most players in Gujarat in retail stock broking area with 45 branches, 350 franchisee across India and providing service to more than 1,25,000 clients.